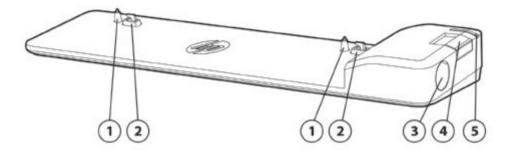
Models

7AA
7AA
5AA
7

HP UltraSlim Docking Station – Front side



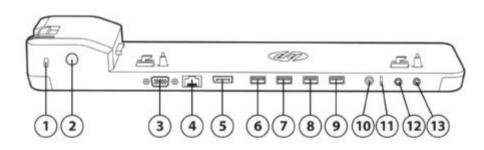
1. Docking posts

2.

- Locking mechanism (lock not included)
- 3. HP Dock Station Cable Lock slot (Lock not included)

HP UltraSlim Docking Station – Rear side

5.



- 1. Lock slot (lock not included)
- 2. HP Dock Station Cable Lock slot (Lock not included)
- 3. VGA port
- 4. LAN/Ethernet jack
- 5. DisplayPort 1.1a (1.2 capable)
- 6. USB 3.0 port
- 7. USB 3.0 port

8. USB 3.0 port

4. Connect button

Connect light

- 9. Powered USB 3.0 port
- 10. Power connector
- 11. Power in LED (indicates docking station is plugged in)
- 12. Line in jack
- 13. Line out jack

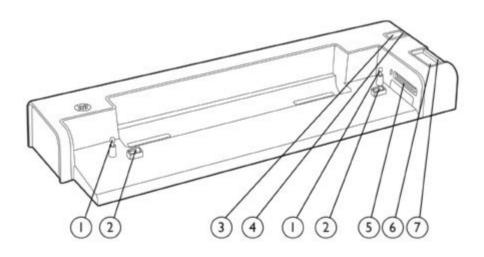
Overview

HP UltraSlim Docking Station

Front Components				
Docking posts (2)	Align and secure the computer for proper connection to the docking station			
Computer connect/ release mechanisms (2)	Connect and release the computer when you press the connect button			
Docking connector	Docking connector for notebook			
Connect button	Secures and releases the computer Slide in to secure the computer Slide out to release the computer			
LEDs	AC present=aqua white=Dock connected=white=two RJ45 LEDs=amber/green			
Rear Components				
AC power port	Energy-efficient 65W Smart AC adapter features integrated surge protection to help against power fluctuations.			
Integrated cable lock slot	ot Supports the HP Docking Station Cable Lock with a simplified locking mechanism. Gives you two security options ⁻ lock the docking station only (which also prevents access to the Station drive bay) [∓] or lock both the docking station and your notebook for additional security. Also supports an industry standard notebook lock.			
Network connectors	RJ-45 / Ethernet pass thru			
USB ports	3 USB 3.0 ports, 1 USB 3.0 charging port			
Audio connectors	Line-In∓Line-Out			
Other connectors	VGA, DisplayPort 1.1a (DP 1.2 capable)			
	cking station, and monitor must all support USB 3.0 and DisplayPort 1.2 to benefit from the advanced			

speeds or features that these technologies provide. If one of the devices does not support these technologies, you will still have USB 2.0 and DisplayPort 1.1 functionality.

HP 2570p Docking Station



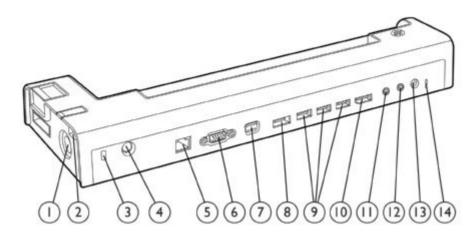
- 1. Docking posts
- 2. Computer connect/release mechanisms
- 3. Power button
- 4. Computer power light

- 5. Docking connector
- 6. Connect button
- 7. Connect light



Overview

HP 2570p Docking Station Rear/Right Side



- 1. HP Lock (Lock not included)
- 2. Powered USB 2.0 port
- 3. Security lock slot
- 4. HP Lock slot
- 5. LAN/Ethernet jack
- 6. VGA port
- 7. Monitor stand port

- 8. eSATA port
- 9. USB 3.0 ports (3)
- 10. DisplayPort 1.2
- 11. Audio-in jack
- 12. Audio-out jack
- 13. Power connector
- 14. Power in LED (indicates docking station is plugged in)

HP 2570p Docking Station

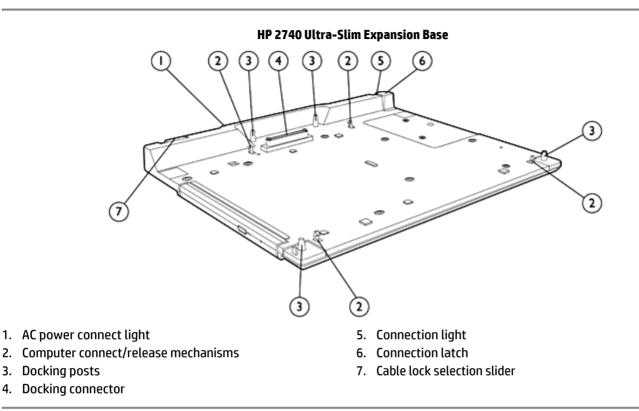
Front Components

Docking posts (2)	Align and secure the computer for proper connection to the docking station		
Computer connect/ release mechanisms (2)	Connect and release the computer when you press the connect button		
Power button	Turns on the power to the computer		
Computer power light	Light on-docked computer is turned on Light blinking-docked computer is in standby mode		
Docking connector	Connects the computer to the docking station		
Connect button	Secures and releases the computer Slide in to secure the computer Slide out to release the computer		
Connect light	On-a computer is fully docked		
	Rear/Right-Side Components		
AC power port	Energy-efficient 65W Smart AC adapter features integrated surge protection to help against power fluctuations.		
Powered USB 2.0 port	One∓allows you to connect to select USB devices		
USB 3.0 ports	Three, allow you to connect to standard USB devices.		
Integrated cable lock slot	Supports the HP Docking Station Cable Lock with a simplified locking mechanism. Gives you two secur options-lock the docking station only (which also prevents access to the Station drive bay) [‡] or lock bo the docking station and your notebook for additional security. Also supports an industry standard notebook lock.		
Network connectors	Ethernet ports		
USB ports	3 USB 3.0 ports, 1 powered USB 2.0 port		
Audio connectors	Audio in, audio out (does not support mic out)		
	Monitor stand power, VGA, DisplayPort 1.2, eSATA		

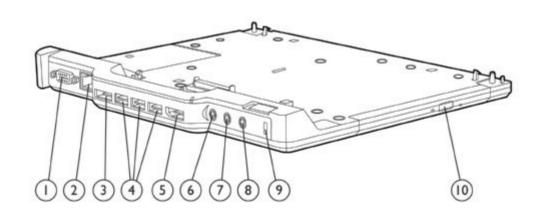


Overview

NOTE⁻Your computer, docking station, and monitor must all support USB 3.0 and DisplayPort 1.2 to benefit from the advanced speeds or features that these technologies provide. If one of the devices does not support these technologies, you will still have USB 2.0 and DisplayPort 1.1 functionality.



HP 2740 Ultra-Slim Expansion Base Rear/Right Side



- 1. VGA port
- 2. LAN/Ethernet port
- 3. eSATA port
- 4. USB 2.0 ports (3)
- 5. DisplayPort 1.1

- 6. Audio-in jack
- 7. Audio-out jack
- 8. Power connector
- 9. Notebook lock slot
- 10. Optical drive



Overview

HP 2740 Ultra-Slim Expansion Base

Top Components				
Docking posts (2)	Align and secure the computer for proper connection to the docking station			
Computer connect/ release mechanisms (2)	Connect and release the computer when you press the connect button			
Docking connector	Docking connector for notebook or travel battery			
Connect button	Secures and releases the computer Slide in to secure the computer Slide out to release the computer			
LEDs	AC present=aqua white=Dock connected=blue=two RJ45 LEDs=amber/green			
Rear/Right-Side Components				
AC power port	Energy-efficient 65W Smart AC adapter features integrated surge protection to help against power fluctuations.			
Optical drive	9.5mm PATA DVD +/-RW Optical drive			
Integrated cable lock slot	Supports the HP Docking Station Cable Lock with a simplified locking mechanism. Gives you two security options=lock the docking station only (which also prevents access to the Station drive bay)∓or lock both the docking station and your notebook for additional security. Also supports an industry standard notebook lock.			
Network connectors	RJ-45 / Ethernet pass thru			
USB ports	3 USB 2.0 ports			
Audio connectors	Headphone output (stereo)∓microphone input (stereo)			
Other connectors	VGA, DisplayPort 1.1, eSATA			



Technical Specifications

	HP UltraSlim Docking Station	HP 2570p Docking Station	HP 2740 Ultra-Slim Expansion Base		
Dimensions	1.7 x 14.5 x 4.2 in	2.0 x 14.1 x 4.8 in	0.5 x 9.06 x 10.5 in		
$(H \times W \times D)$	(4.4 x 36.8x 10.7 cm)	(5.1 x 35.9 x 12.1 cm)	(1.27 x 2.3 x 2.69 cm)		
Weight	1.69 lb (0.76 kg)	2.04 lb (0.93 kg)	1.73 lb (0.79kg)		
Stand-alone power requirements					
Normal Operating Voltage		18.5 V			
Average Operating Power		18.5 W			
Max Operating Power		< 65 W			
Temperature					
Operating	32° to 95° F (0° to 35° C)				
Non-operating		4° to 140° F (-20° to 60° C)			
Relative humidity					
Operating		10% to 90%, non-condensing			
Non-operating	5% to 95%, 101.6° F (38.7° C) maximum wet bulb temperature				
Altitude					
Operating	-50 to 10,000 ft (-15.24 to 3,048 m)				
Non-operating	-50 to 40,000 ft (-15.24 to 12,192 m)				
Shock					
Operating	125 G, 2 ms, half-sine				
Non-operating	200 G, 2 ms, half-sine				
Random vibration					
Operating		0.75 grms			
Non-operating		1.50 grms			
Option Kit Contents	HP UltraSlim Docking StationAC power adapter, documentation	HP 2570p Docking Station, AC pow adapter, documentation	ver HP 2740 Ultra-Slim Expansion Base, AC power adapter, documentation		

Compatibility

HP Ultra-light Docking Stations are compatible with HP EliteBook Notebook and Tablet PCs as follows⁻

Docking Station	Compatible Notebooks			
HP UltraSlim Docking Station	HP EliteBook Folio 9470m Notebook PC			
HP 2570p Docking Station	HP EliteBook 2540p, 2560p, and 2570p Notebook PC ¹			
HP 2740 Ultra-Slim Expansion Base	HP EliteBook 2740p and 2760p Tablet PC			
NOTE-Your computer, docking station, and monitor must all support USB 3.0 and DisplayPort 1.2 to benefit from the advanced				
speeds or features that these technologies provide. If one of the devices does not support these technologies, you will still have USB				
2.0 and DisplayPort 1.1 functionality.				



Technical Specifications

Service and Support

HP Ultra-light Docking Stations are supported by a one-year limited warranty. Additional support is available 24 hours a day, seven days a week by phone as well as online support forums.

NOTE: Certain restrictions and exclusions apply. Consult the HP Customer Support Center for details.

¹ The combination of the HP EliteBook 2540p Notebook PC with the HP 2570p Docking Station may result in a limited functionality of some of the docking station's connectors.

© Copyright 2013 Hewlett-Packard Development Company, L.P.

The information contained herein is subject to change without notice. The only warranties for HP products and services are set forth in the express warranty statements accompanying such products and services. Nothing herein should be construed as constituting a additional warranty. HP shall not be liable for technical or editorial errors or omissions contained herein.



DA - 13639 Worldwide QuickSpecs — Version 8 — 7/30/2013